

Guidelines

Max weight per bicycle: 40lbs (18kg) Wheel size: Compatible with 20-29" wheels Tire size: Fits up to 3.0" tires. Max wheel base: 48" (122cm) Remove front fenders, racks, and panniers before use No kick bikes, recumbents, mopeds, scooters, pennyfarthings, fat bikes, or tandems Only compatible with RockyMounts™ 2" SplitRail (SKU 1150) 1-1/4" SplitRail not compatible with Single Bike Add-On

Parts Included

- A: Wheel Tray Assembly
- B: Spine

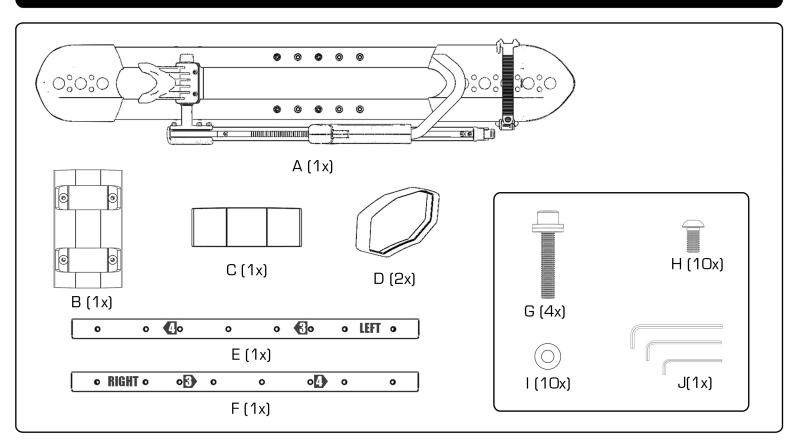
- E: Left Bar
- F: Right Bar

- C: Spine Spacer D: Gasket

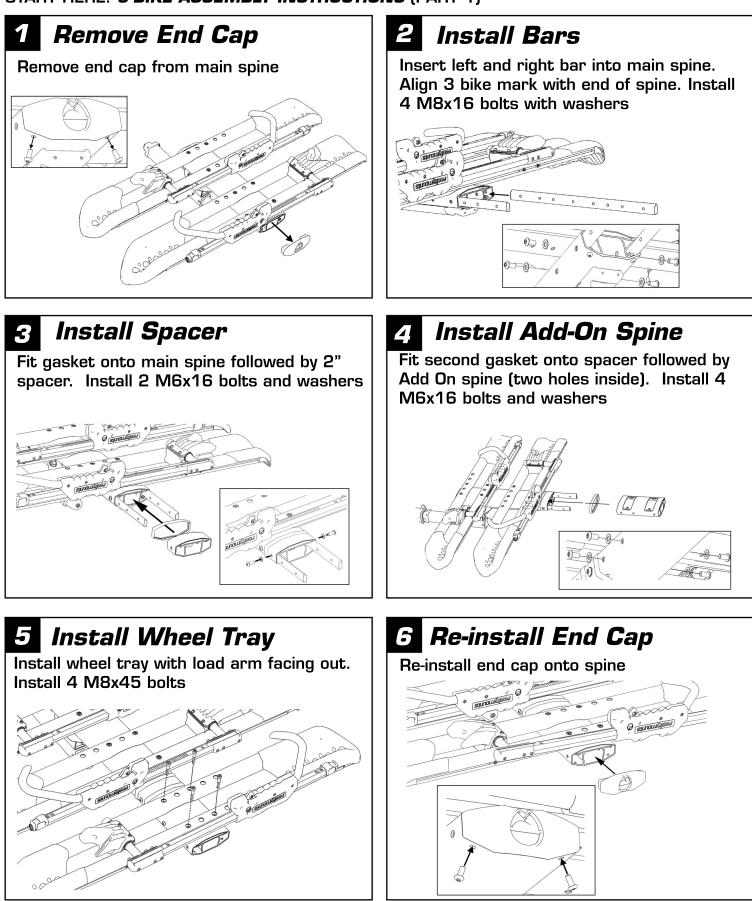
- G: M8x45 SHCS Bolt with Washers
- H: M8x16 bolt

- I: M8 Washers
- J: 6, 5, & 4mm Hex Wrench

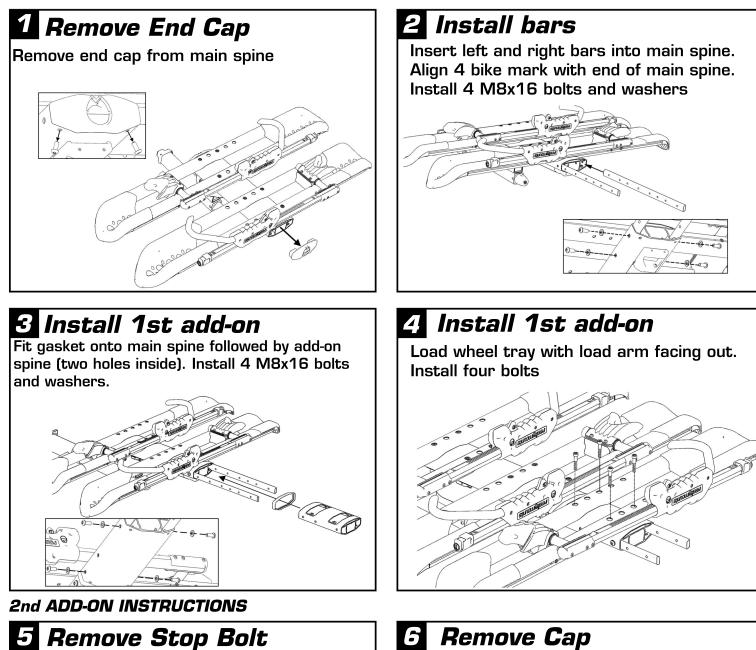
rockymounts.com



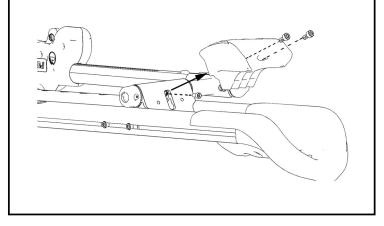
Read all warnings on last page before use





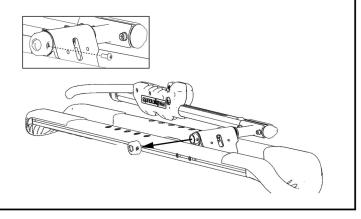


Remove back stop then stop bolt with 5mm wrench



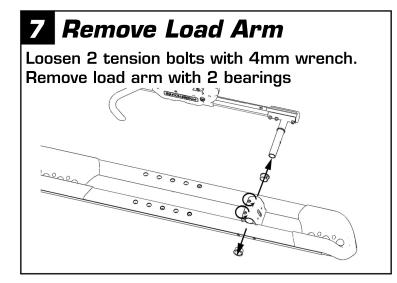


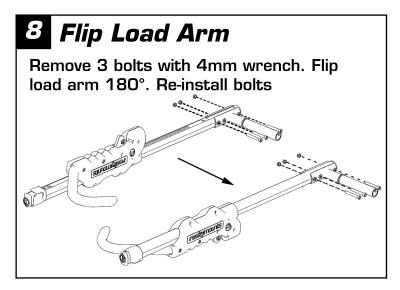
Remove screw and cap using a Phillips head screwdriver





4-BIKE ASSEMBLY INSTRUCTIONS (PART 2 CONTINUED)

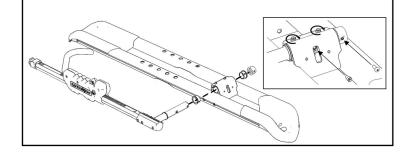


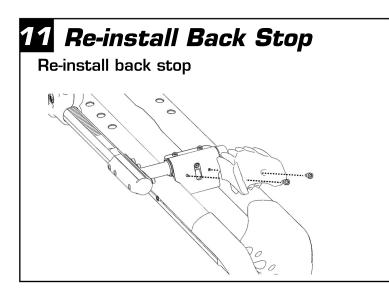


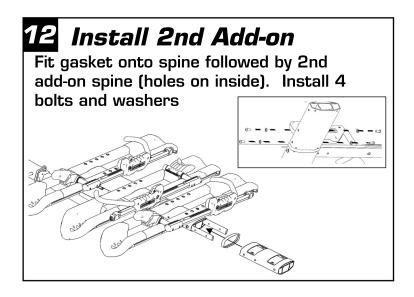
9 Flip Hook Remove 2 bolts with 5mm wrench. Remove hook and flip 180 degrees. Reinstall hook and 2 bolts

10 Reinstall Load Arm

Reinstall load arm on opposite side with 2 bearings. Reinstall the cap and screw. Reinstall stop bolt and tighten pivot bolts

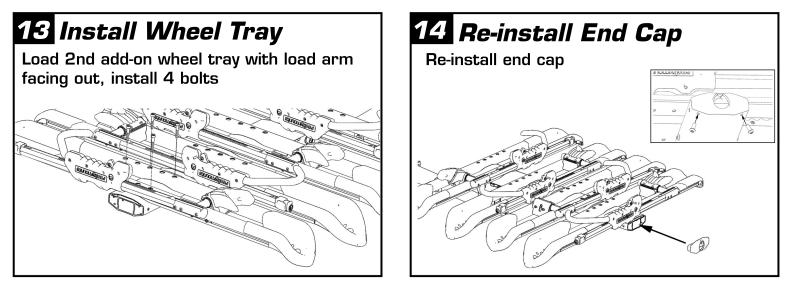








4-BIKE ASSEMBLY INSTRUCTIONS (PART 2 CONTINUED)



NOTE: In the 4-bike configuration you will have the following extra parts

1x Spine Spacer, 1x Left Bar, 1x Right Bar, 2x Gaskets, 8x M8x 16 Bolts, 8x M8 Washers.

Warnings

Not compatible with 1.25" SplitRail.

Do not use with Class 1 hitches.

Remove Baby Seats, Panniers, U-Locks, or items that could detach from the bicycle.

Do not use bicycle covers, bicycle bras, or bikes equipped with rear disc wheel.

Not intended for off road use. Not intended for use on trailers or towed vehicles.

Locks are only deterrents to thieves, RockyMounts, Inc. cannot be held liable for stolen bicycles.

Remove rack before entering a car wash.

Check all fastenings (nuts, bolts, and straps) before each use.

Once a year, remove rack from car. Clean and inspect for damage.

Lifetime Warranty

Thank you for purchasing a RockyMounts[™]product. We take pride in providing a great customer experience and manufacturing products that enable our customers to get their gear to their next colorful adventure.

As of January 1, 2014, RockyMounts[™] products are covered for life to the original purchaser when used in accordance with the instruction manuals' assembly, installation and use guidelines.

If you feel something broke before it's time; please email us at ride@rockymounts.com or call us at 800.873.1871. For the most efficient service, email a digital photo (we need this photo to verify the problem) of the product in questions, a brief description of the situation, and your purchase receipt. Our techs will respond within one business day. Most of the time we'll replace the part in question, but we may ask for more details.

RockyMounts, Inc. warranty only covers RockyMounts, Inc. products. It does not cover theft, or damage to vehicles and/or equipment.

All products purchased prior to Jan 1, 2014 are covered by a one-year warranty; see your product manual for details.

